# 2011 Public M&A Trends and Highlights

PLCWhat's Market



## **About Practical Law Company**



Practical Legal Know-how for Law Firms ◆ Law Departments ◆ Law Schools Practical resources covering many practice areas

Overviews, model documents, trend articles and more created by our expert attorneys

Dedicated areas for law firms, law departments and law schools

Practice centers for specialists

What's Market for public & private M&A, IPOs, follow-on equity offerings

Updates on the latest legal and market developments

Practical Law The Journal magazine covering today's transactional and compliance topics



## Corporate & Securities Resources

#### **Topics include:**

Bankruptcy

**Business Entities** 

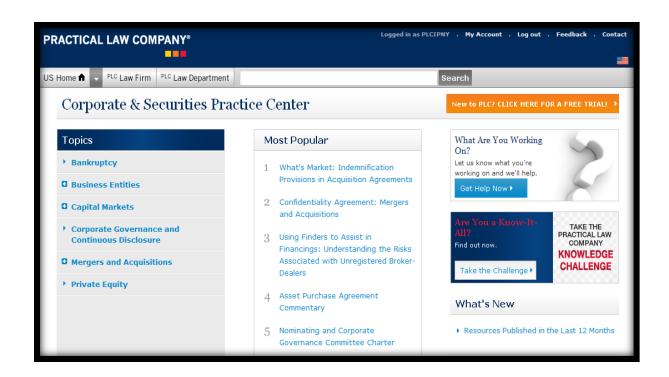
Capital Markets

Corporate Governance and

Continuous Disclosure

Mergers and Acquisitions

Private Equity

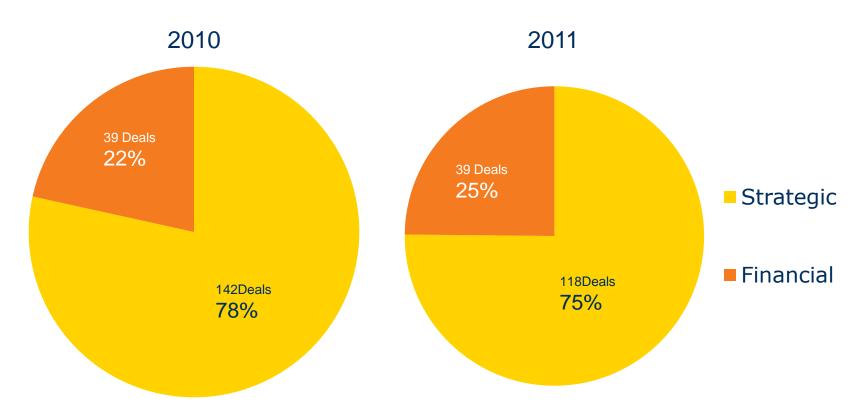


#### REQUEST A FREE TRIAL

www.practicallaw.com E-mail: ustrials@practicallaw.com



### **Number of Deals**



#### 181 Total Deals

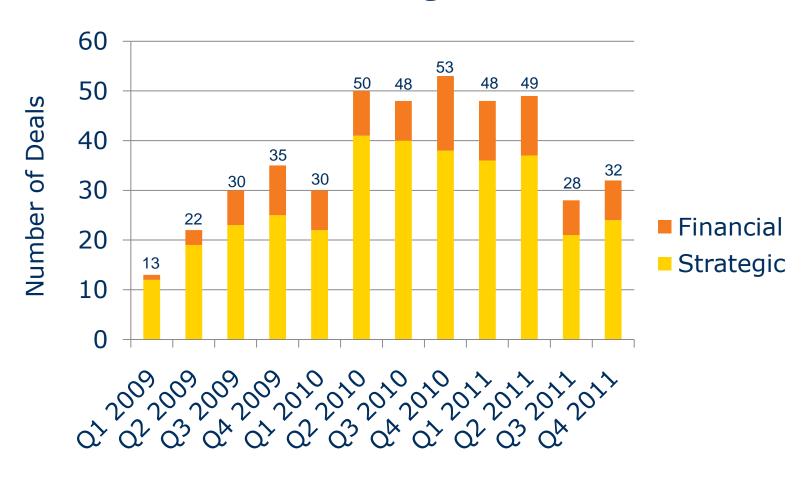
48 deals (27%) were structured as frontend tender offers.

### 157 Total Deals

44 deals (28%) were structured as frontend tender offers.

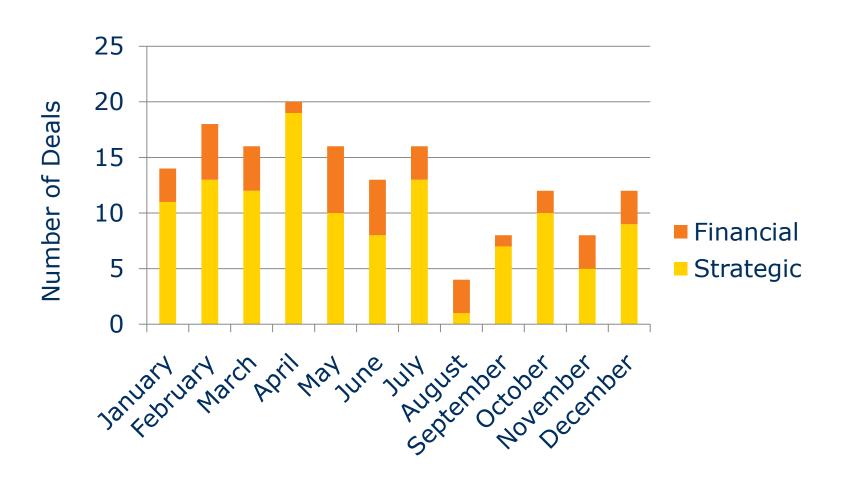


## Deal Volume per Quarter from Q1 2009





### Deal Volume per Month in 2011



### **Largest Strategic Deals**

Deal Parties / Signing Date	Industry Sector	<b>Deal Value</b>	Consideration		
Kinder Morgan, Inc. and <b>El Paso Corporation</b> merger (October 16, 2011)	Oil and gas	\$37.8 billion (including \$16.7 billion assumed debt)	Cash, stock or cash/stock		
Express Scripts, Inc. and <b>Medco Health Solutions, Inc.</b> merger (July 20, 2011)	Medical devices and healthcare	\$29.1 billion	For acquiror stockholders: stock For target stockholders: cash and stock		
Duke Energy Corporation and <b>Progress Energy, Inc.</b> merger (January 8, 2011)	Utilities	\$25.9 billion (including \$12.2 assumed debt)	All stock		
Sanofi-Aventis tender offer for <b>Genzyme Corporation</b> (February 16, 2011)	Pharmaceuticals and biotechnology	\$20.1 billion (excluding contingent value rights)	Cash and CVRs		
United Technologies Corporation and Goodrich Corporation merger (September 21, 2011)	Aerospace and defense	\$18.4 billion (including \$1.9 billion assumed debt)	All cash		

## **Largest Financial/PE Deals**

Deal Parties / Signing Date	Industry Sector	Deal Value	Consideration
Berkshire Hathaway Inc. and <b>The Lubrizol Corporation</b> merger (March 13, 2011)	Chemicals	\$9.7 billion (including the assumption of \$700 million of debt)	All cash
Apax Partners/CPPIB/PSPIB and <b>Kinetic Concepts, Inc.</b> merger (July 12, 2011)*	Medical devices and healthcare	\$6.3 billion (including outstanding debt)	All cash
The Carlyle Group/Hellman & Friedman and <b>Pharmaceutical Product Development, Inc.</b> merger (October 2, 2011) *	Pharmaceuticals and biotechnology	\$3.9 billion	All cash
Alleghany Corporation and <b>Transatlantic Holdings, Inc.</b> merger (November 20, 2011)	Insurance	\$3.4 billion	Cash or stock
Access Industries, Inc. and <b>Warner Music Group Corp.</b> merger (May 6, 2011)	Media and entertainment	\$3.3 billion (including approximately \$2 billion in cash and assumed debt)	All cash

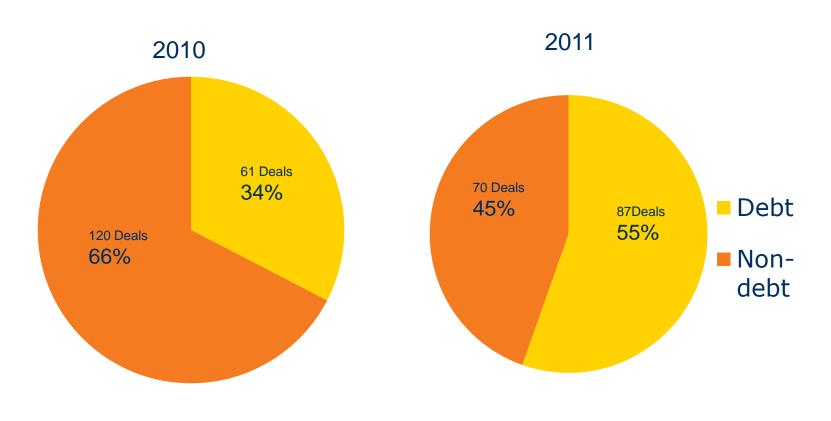
<sup>\*</sup> Denotes a "club deal."

### Other "Club Deals" from 2011

Deal Parties / Signing Date	Industry Sector	Deal Value	Consideration
Leonard Green & Partners/CVC Capital Partners and <b>BJ's</b> <b>Wholesale Club, Inc.</b> merger (June 28, 2011)	Retailers	\$2.8 billion	All cash
Thoma Bravo/Ontario Teachers' Pension Plan and <b>Blue Coat Systems, Inc.</b> merger (December 8, 2011)	•	\$1.3 billion	All cash
Siris Capital Group, LLC/ComVest Group/GSO Capital Partners/Sankaty Advisors/Zelnic Media and <b>Tekelec</b> merger (November 6, 2011)	Telecommunications	\$780 million	All cash
Ares Management LLC/Canada Pension Plan Investment Board and <b>99 Cents Only Stores</b> merger (October 11, 2011)	Retailers	\$1.6 billion	All cash



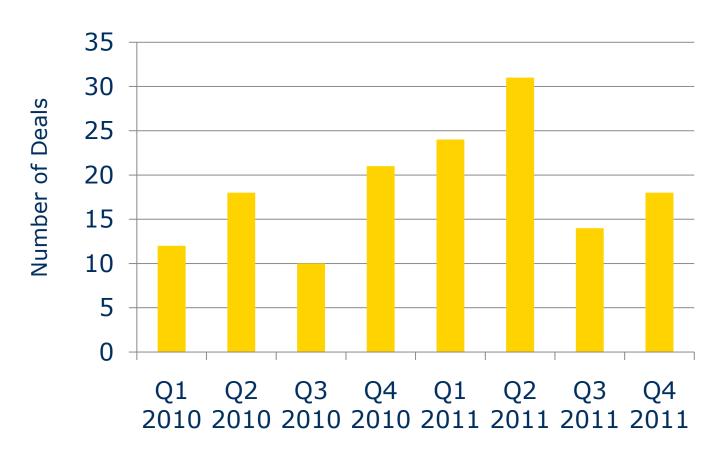
## Debt vs. Non-debt Financed Transactions



181 Total Deals

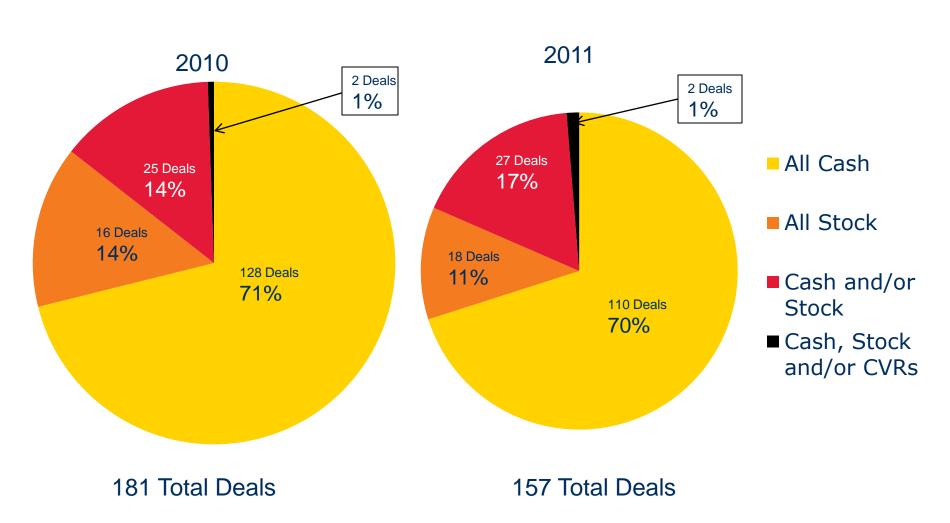
157 Total Deals

### **Debt-financed Deals per Quarter**

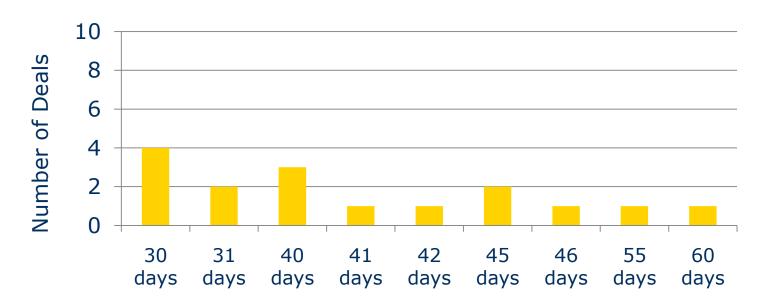




### **Type of Consideration**



### **Go-shops**

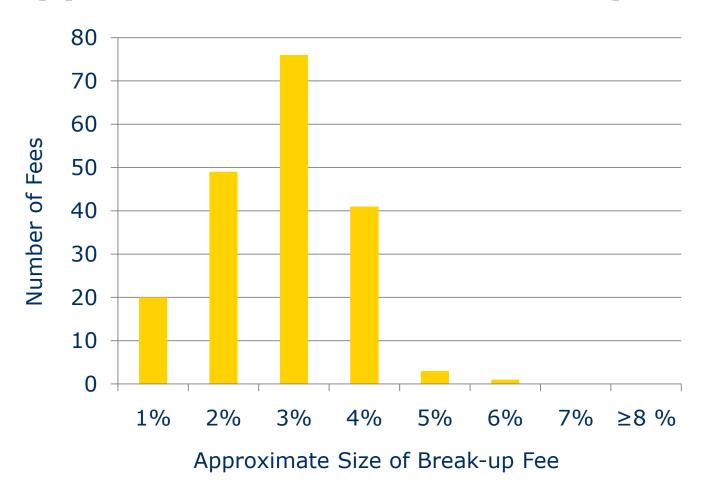


Length of Go-shop Period

16 deals in 2011 (10%) contained a go-shop provision (down from 15% of deals in 2010).



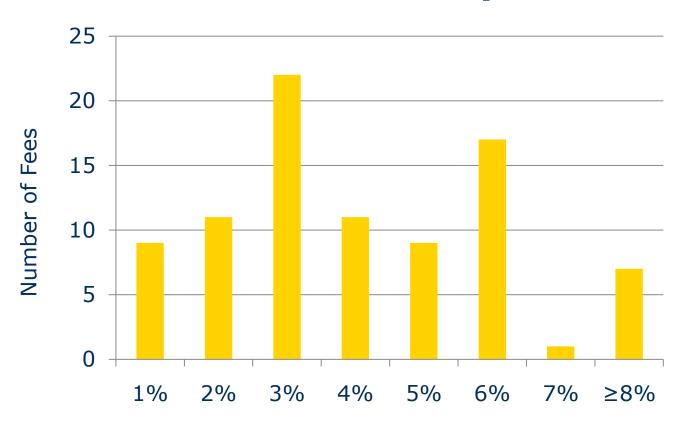
### **Approximate Size of Break-up Fees**



153 deals (97.5%) contained a break-up fee in 2011.

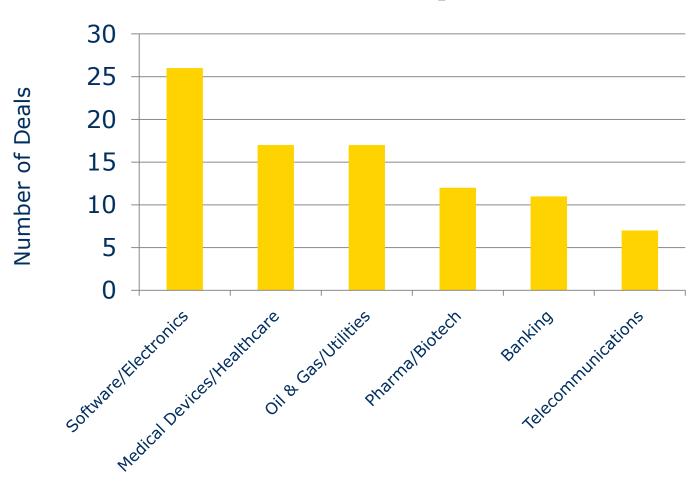


## **Approximate Size of Reverse Break-up Fees**



Approximate Size of Reverse Break-up Fee

### **Active Industry Sectors**





### **Impactful M&A Litigation**

- Air Products and Chemicals, Inc. v. Airgas, Inc.
- In re Smurfit Stone Container Corp. Shareholder Litigation
- In re Southern Peru Copper Corp. Shareholder Derivative Litigation
- Del Monte

### **Questions?**

Type your questions in the "Ask a Question" box, click "Submit"

### Related Resources at www.practicallaw.com

- ✓ Merger Agreement (Pro-Buyer)
- ✓ Drafting and Negotiating Reverse Break-up Fee and Specific Performance Provisions
- ✓ What's Market: Tender Offers
- ✓ Poison Pills: Defending Against Takeovers and Protecting NOLs
- ✓ No-shops and Their Exceptions

### Request a Free Trial

www.practicallaw.com

E-mail: USTrials@practicallaw.com

